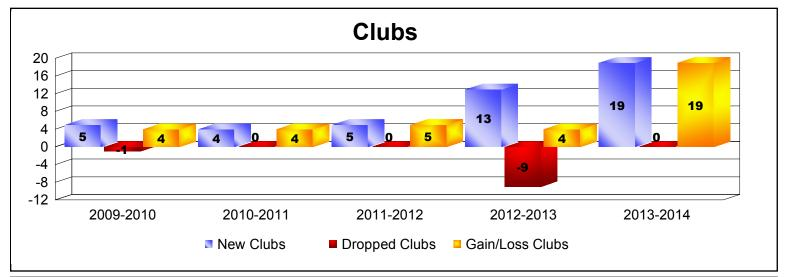
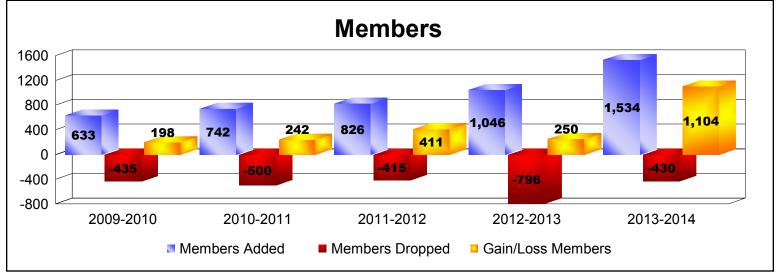
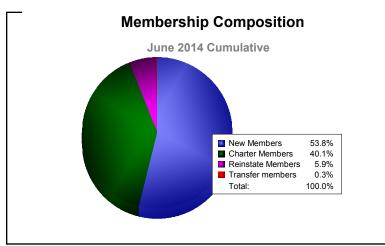
District 316 C

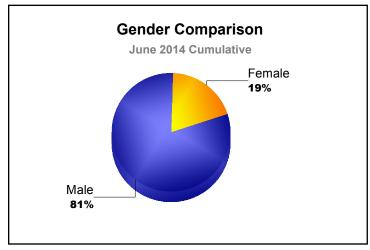
As of June 2014 Cumulative

Year	New Clubs	Dropped Clubs	Gain/ Loss Clubs	New Members	Charter Members	Reinstate Members	Transfer Members	Total Member Added	Total Members Dropped	Gain/ Loss Members
2009-2010	5	-1	4	445	122	61	5	633	-435	198
2010-2011	4	0	4	579	86	64	13	742	-500	242
2011-2012	5	0	5	645	111	68	2	826	-415	411
2012-2013	13	-9	4	575	379	85	7	1046	-796	250
2013-2014	19	0	19	825	615	90	4	1534	-430	1104
Average	9	-2	7	614	263	74	6	956	-515	441









MBR0065 Page 1 of 1 9/2/2014 12:31:28PM